

nmma.org

ECONOMIC SIGNIFICANCE OF RECREATIONAL BOATING IN

FLORIDA

CONGRESSIONAL DISTRICT 21

Number of Recreational Boats*

10,791

Recreational Boating Industry Businesses

58

Total Jobs

1,215

Annual Recreational Boating-Related Spending

\$63.1 MILLION



TOTAL ANNUAL **ECONOMIC IMPACT**

\$151.2 MILLION

RECREATIONAL BOATS IN FL-21

RECREATIONAL BOATS IN	
TOTAL BOATS*	10,791
REGISTERED BOATS	10,791
Power boats	8,396
PWCs	1,992
Sailboats	233
Other Boats	170
HOUSEHOLDS PER BOAT	26.0

POWER BOATS 78%







58

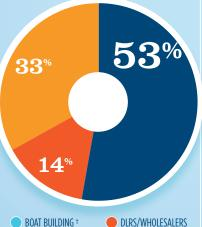
47



RECREATIONAL BOATING **CREATES JOBS IN FL-21**

TOTAL BOATING JOBS	247
Boat Building	-
Motor / Engine Mfgr.	-
Accessory / Supplies Mfgr.	81
Dealers / Wholesalers	36
Boat Services	130





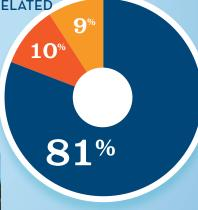
MOTOR/ENG. MFGR. †

ACC./SUPPLIES MFGR.

BOAT SERVICES

RECREATIONAL BOATING-RELATED **BUSINESSES IN FL-21 TOTAL BUSINESSES Boat Building** Motor / Engine Mfgr. Accessory / Supplies Mfgr. Dealers / Wholesalers **Boat Services**





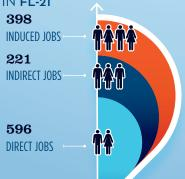
■ BOAT BUILDING † MOTOR/ENG. MFGR. † DLRS/WHOLESALERS BOAT SERVICES

ACC./SUPPLIES MFGR

ESTIMATED JOBS IMPACT OF RECREATIONAL BOATING-RELATED SPENDING IN FL-21

EST. TOTAL JOBS	1,215
EST. TOTAL LABOR INCOME	\$50.5
Est. Direct Income Est. Indirect Income	\$20.9 \$12.2
Est. Induced Income	\$17.4





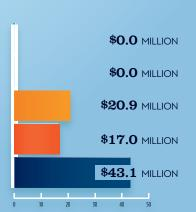
RECREATIONAL BOATING **INDUSTRY SALES IN FL-21**

	MILLIONS
Boat Building	\$0.0
	100
Motor / Engine Mfgr.	\$0.0
Accessory / Supplies Mfgr.	\$20.9
TOTAL MFGR. SALES	> \$20.9
Dealers / Wholesalers	\$17.0
Boat Services	\$43.1
TOTAL RETAIL & SERVICES SALES > \$60.1	
BOAT BUILDING DLRS/WHOLESALERS	

MOTOR/ENG. MFGR.

BOAT SERVICES

ACC./SUPPLIES MFGR.



^{*} Total boats are registered boats as reported by states to the USCG.